

ORIENTAL JOURNAL OF CHEMISTRY

An International Open Free Access, Peer Reviewed Research Journal

ISSN: 0970-020 X CODEN: OJCHEG 2015, Vol. 31, No. (1): Pg. 271-276

www.orientjchem.org

Removal of Methylene Blue Dye from Aqueous Solutions by Elaeagnusan Gastifolial as an Adsorbent

REZVAN ZEYNOLABEDIN¹, AZAM MARJANI¹, AREF SHOKRI², MAJID SAGHI³ and MOHAMMAD HOSEIN BIGTAN⁴

¹Department of Chemistry, Islamic Azad University, Arak Branch, Arak, Iran ²Young researcher and elite, Arak Branch, Islamic Azad University, Arak, Iran. ³Department of Chemistry, Faculty of science, Quchan Branch, Islamic Azad University, Quchan, Iran. ⁴Department of Chemistry, Faculty of science, Arak Branch, Islamic Azad University, Arak, Iran. *Corresponding author E-mail: a-marjani@iau-arak.ac.ir

http://dx.doi.org/10.13005/ojc/310130

(Received: December 05, 2014; Accepted: January 15, 2015)

ABSTRACT

Batch experiments were carried out for the sorption of methylene blue onto elaeagnusan gastifolial particles. The operating variables studied were initial solution pH, contact time, adsorbent dosage and temperature. Equilibrium data were fitted to Freundlich and Langmuir isotherm equation and the equilibrium data were found to well represented by Langmuir isotherm equation. Various thermodynamic parameters such as enthalpy of sorption (ΔH°), free energy change (ΔG°) and entropy (ΔS°) were estimated. The positive value of ΔH° and negative value of ΔG° shows the sorption process is endothermic and spontaneous. The positive value of entropy ΔS° shows the increased randomness at the solid–liquid interface during the sorption of dye ions onto elaeagnusan gastifolial particles.

Key words: Methylene blue, Separation, Simulation, Thermodynamic parameters.

INTRODUCTION

The removal of color from dye bearing effluents is one of the major problems due to the difficulty in treating such wastewaters by conventional treatment methods. The most commonly used methods for color removal are biological oxidation and chemical precipitation. However, these processes are effective and economic only in the case where the solute concentrations are relatively high. Currently sorption process is proved to be one of the effective and attractive processes for the treatment of these dye-bearing wastewaters¹⁻⁵. Also this method will become inexpensive, if the sorbent material used is of inexpensive material and does not require any expensive additional pretreatment step. In the present study elaeagnusan gastifolial have been used as adsorbent for the removal of methylene blue from its aqueous solution. Methylene blue is selected as a model compound in order to evaluate the capacity of elaeagnusan gastifolial for the removal of dye (methylene blue) from its aqueous solutions.

Methylene blue has wider applications, which include coloring paper, temporary hair colorant, dyeing cottons, wools, coating for paper stock, etc. Though methylene blue is not strongly hazardous, it can cause some harmful effects. Acute exposure to methylene blue will found cause increased heart rate, vomiting, shock, Heinz body formation, cyanosis, jaundice, quadripelgia and tissue necrosis in humans. Previously several researchers had proved several low cost materials such as pear millet husk carbon⁶; Aspergillus niger⁷ rice husk⁸; hair⁸; cotton waste⁸; bark⁸; perlite⁹; carbonized press mud10; bagasse bottom ash10; raw kaolin¹¹; pure kaolin¹¹; calcined rawkaoline¹¹; calcined pure kaoline¹¹; NaOH treated rawkaolin¹¹; coir pith¹²; guava seeds activated carbon¹³; iron humate¹⁴; neem sawdust¹⁵; clay¹⁶. In the present study elaeagnusan gastifolial have been used as an adsorbent for the removal of methylene blue from its aqueous solutions and the effect of initial solution pH, contact time, adsorbent dosage and temperature on the amount of color removal have been investigated.

MATERIALS AND METHODS

The dye used in all the experiments was methylene blue, a basic (cationic) dye. The dye methylene blue was obtained from Sigma Chemical Co. (St. Louis, MO, USA). The chemical formula of methylene blue¹⁷.

Synthetic dye solutions were prepared by dissolving weighed amount methylene blue in 1 L of double distilled water. The NaOH and HCI solutions used for optimizing pH are obtained by Merck (Germany).

Elaeagnusan gastifolial used in this investigation were collected from a number of trees

in many cities in Iran. They were washed repeatedly with distillated water to remove dust and soluble impurities, dried at room temperature for 24h, ground in mortar to a very fine powder and sieved through a 125µm copper sieve and stored in desiccators before use.

RESULTS AND DISCUSSIONS

Effect of pH

The effect of pH on the amount of color removal was analyzed over the pH range from 2 to 12. The pH was adjusted using 0.1N NaOH and 0.1N HCl solutions. In this study 30mL of dye solution of 100 mg/L was agitated with 0.2 g of elaeagnusan gastifolial for 1 h, which is more than sufficient to reach equilibrium. The samples were then centrifuged and the left out concentration in the supernatant solution were analyzed using UV Spectrophotometer by monitoring the absorbance changes at a wavelength of maximum absorbance (665 nm).

Dependence of dye adsorption on pH is shown in Fig. 1. Dye adsorption efficiency is affected by pH variation. The adsorption of methylene blue increased with an increase pH. The optimum pH for the adsorption of methylene blue was found to be in the range 8–12. This can be explained with the electrostatic interaction of methylene blue (because of its cationic structure) with negatively charged surface of elaeagnusan gastifolial. Similar trends were observed for the adsorption of methylene blue onto Fe(III)/Cr(III) hydroxide¹⁸, malachite green onto agro-industry waste¹⁹, methylene blue onto various carbons²⁰.

Effects of contact time

The effects of contact time in the range 5– 60 min were studied using a constant concentration (100 mg/L) of dye solution, pH 8 and a temperature of 25 °C. The percentage removal of the methylene blue as a function of contact time is shown in the Fig. 2. The percent dye removal increased with increased contact time. Maximum quantitative removal of methylene blue from an aqueous solution was obtained in 50 min contact time. Beyond 50 min, there was no increase in dye removal. This can be related to saturation of adsorbtion sites.

272

Effect of adsorbent dosage

Fig. 3 shows the effect of adsorbent dosage on methylene blue adsorption onto elaeagnusan gastifolial. In order to investigate the effect of adsorbent dosage on the methylene blue adsorption onto elaeagnusan gastifolial, an initial dye concentration of 100 mg/L was selected. The range of adsorbent dosage was between 0.2 to 0.6 g. As can be seen from Fig. 3, when the adsorbent dosage increases, removal efficiency of methylene blue also increases. Adsorbent dosage was increased from 0.2 to 0.6 g as dye removal efficiency increased from 80 to 93%. Similar results were reported for methylen blue adsorption by Posidonia oceanica²¹.

The effect of temperature

The effect of temperature on the adsorption of methylene blue is shown in Fig. 4. The results showed that dye sorption capacity of elaeagnusan gastifolial increased with changing the temperature from 25 to 65°C. Since the adsorption increased when temperature rose, this system was considered to be endothermic. In addition to, some researchers reported increased methylene blue removal with increasing temperature values²²⁻²⁴.

Adsorption enthalpy was measured using the method based on the Van, t Hoff plot. The values of Δ H° and Δ S° were calculated from the slops and intercepts of the linear variation of ln K_c with reciprocal temperature, 1/T (Fig. 5), using the relation:

$$\ln K_{c} = (\Delta S^{\circ}/R) - (\Delta H^{\circ}/RT) \qquad \dots (1)$$

Where ΔH° and ΔS° are the standard enthalpy and entropy changes of adsorption, respectively. The free energy of specific adsorption ΔG° is calculated using the equation:

$$\Delta G^{\circ} = \Delta H^{\circ} - T \Delta S^{\circ} \qquad \dots (2)$$

The values of ΔH° , ΔS° and ΔG° were given in Table 1 for methylene blue biosorption on elaeagnusan gastifolial. The value of ΔH° = 9.14 kJ/ mol and ΔG° = - 4.87 kJ/mol at 25 °C suggest that the sorption of methylene blue on elaeagnusan gastifolial is endothermic and a spontaneous process. The positive value of entropy "S° shows the increased randomness at the solid–liquid interface during the sorption of dye ions onto elaeagnusan gastifolial particles.

Adsorption isotherms

The analysis and design of sorption process requires the relevant adsorption equilibria, which is the most important piece of information in understanding an adsorption process². Sorption equilibria provide fundamental physiochemical data for evaluating the applicability of sorption process as an unit operation. The two most commonly used equilibrium relations are Freundlich and Langmuir²⁵ isotherm equations. In the present investigation the equilibrium data were analyzed using the Freundlich and Langmuir isotherm expression given by equations (3) and (4), respectively:

Table 1: Thermodynamic parameters for the biosorption of methylene blue on elaeagnusan gastifolial

Dye	∆G° (kJ/mol)	∆H° (kJ/mol)	∆S° (kJ/mol)
methylene blue	- 4.87	9.14	0.047

 Table 2: The constants of Langmuir and Freundlich isotherms

 for biosorption of methylene blue on elaeagnusan gastifolial

Langmuir constants			Fre	Freundlich constants		
q _m (mg/g)	K _ı (L/mg)	R²	K,	n	R²	
17.24	1.813	0.9555	10.233	2.236	0.7616	

Freundlich : $q_e = K_f \cdot C_e^{1/n}$...(3)

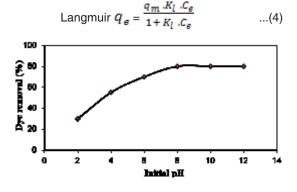


Fig. 1: The variation of the amount adsorbed with suspension pH at 25 °C (sorption time: 1 hr; initial dye concentration: 100 mg/L; mixing rate: 150 rpm; absorbent concentration: 0.2 g/30 mL)

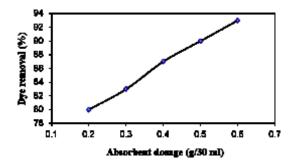


Fig. 3: Effect of adsorbent dosage on methylene blue adsorption onto elaeagnusan gastifolial at 25 °C (initial dye concentration: 100 mg/L,

mixing rate: 150 rpm, pH = 8.0)

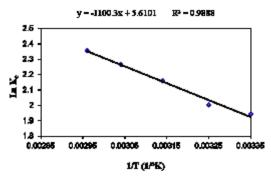


Fig. 5: Plot of In K_c vs. 1/T for the methylene blue adsorption on elaeagnusan gastifolial (initial dye concentration: 100 mg/L, mixing rate: 150 rpm; absorbent concentration: 0.2 g/30 mL, pH = 8.0)

where K_f and n are Freundlich constants related to sorption capacity and sorption intensity of adsorbents, q_m is the maximum sorption capacity of elaeagnusan gastifolial to uptake methylene blue

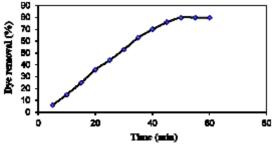


Fig. 2: Effect of contact time on adsorption of methylene blue from aqueous solution onto adsorbent at 25 °C (initial dye concentration: 100 mg/L; mixing rate: 150 rpm; absorbent

concentration: 0.2 g/30 mL, pH = 8.0)

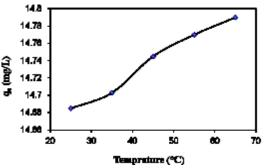


Fig. 4: Effect of temperature on methylene blue adsorption onto elaeagnusan gastifolial (initial dye concentration: 100 mg/L, mixing rate: 150 rpm; absorbent concentration: 0.2 g/30 mL, pH = 8.0)

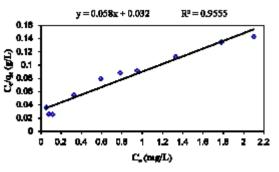


Fig. 6: Langmuir plot for sorption of methylene blue onto elaeagnusan gastifolial at 25 °C (mixing rate: 150 rpm; absorbent concentration: 0.2 g/30 mL, pH = 8.0)

(mg/g) and K_i is the Langmuir constant related to the energy of adsorption (L/mg). The value of n falling in the range of 1–10 indicates favorable sorption. The linearised form of Freundlich and Langmuir can be written as follows:

$$\log q_e = \log K_f + 1 / n . (\log C_e)$$
(5)

$$C_e / q_e = 1/K_l \cdot q_m + C_e / q_m \qquad ...(6)$$

Thus the Freundlich constant K_f and n can be calculated from the intercept and slope of plot between log q_e and log C_e . Similarly the Langmuir constants q_m and K_l were calculated from the slope of plot between C_e/q_e versus C_e .

The Langmuir and Freundlich adsorption constants evaluated from the isotherms with the

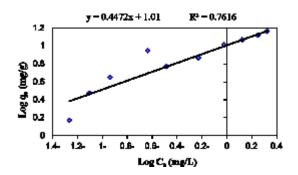


Fig. 7: Freundlich plot for sorption of methylene blue onto elaeagnusan gastifolial at 25 °C (mixing rate: 150 rpm; absorbent concentration: 0.2 g/30 mL, pH = 8.0)

REFERENCES

- V.K. Gupta, I. Ali, and M.D. Suhas, Equilibrium uptake and sorption dynamics for the removal of a basic dye (basic red) using lowcost adsorbents, J. Colloid Interface Sci. 2003; 265, pp. 257–264.
- Y.S. Ho and G. McKay, The kinetics of sorption of basic dyes from aqueous solutions by sphagnum moss peat, *Can. J. Chem. Eng.* 1998; 76, pp. 822–826.
- G.M. Walker, L. Hansen, J.A. Hanna, and S.J. Allen, Kinetics of a reactive dye adsorption onto dolomite sorbents, *Water Res.* 2003,

correlation coefficients were listed in Table 2. It could be seen from Fig. 6 and Fig. 7 that the Langmuir isotherm gave better fits than the Freundlich isotherm. Based on the value of the correlation coefficient ($R^2 > 0.95$) it could be seen that the behavior of methylene blue biosorption on to powdered leaf of elaeagnusan gastifolial is a Langmuir type isotherm.

CONCLUSION

The present study shows that the elaeagnusan gastifolial can be used as an adsorbent for the removal of methylene blue from aqueous solutions. The amount of dye sorbed was found to vary with initial solution pH, contact time, adsorbent dose and temperature.

The amount of dye uptake (mg/g) was found to increase with increase in initial solution pH, contact time, adsorbent dosage and solution temperature. Thermodynamic parameter shows that the process is endothermic and spontaneous. Equilibrium data were fitted well in Langmuir isotherm equation confirming the monolayer sorption capacity of methylene blue onto elaeagnusan gastifolial particles with a monolayer sorption capacity of 17.24 mg/g.

ACKNOWLEDGEMENTS

The authors are grateful to Azad University of Arak for support. We also thank to Negin Moradi for her helpful suggestions.

37, pp. 2081–2089.

- G. McKay, S.J. Allen, I.F. McConvey, and M.S. Otterburn, Transport process in the sorption of colored ions by peat particles, *J. Colloid Interface Sci.* **1981**, *80(2)*, pp. 323–339.
- G. McKay and S.J. Allen, Surface mass transfer process using peat as an adsorbent for dyestuffs, *Can. J. Chem. Eng.* **1980**, *58*, pp. 521–526.
- B.S. Inbaraj, K. Selvarani, and N. Sulochana, Evaluation of a carbonaceous sorbent prepared from Pearl Millet Husk for its

removal of basic dyes, *J. Sci. Ind. Res.* **2002**, *61*, pp. 971–978.

- Y. Fu and T. Viraraghavan, Column studies for biosorption of dyes from aqueous solutions on immobilised Aspergillus niger fungal biomass, Water SA. 2003, 29(4), pp. 465–472.
- G. McKay, J.F. Porter, and G.R. Prasad, The removal of basic dyes aqueous solution by adsorption on low-cost materials, *Water Air Soil Pollut.* **1999**, *114*, 423–438.
- M. Dogan, M. Alkan, A. Turkyilmaz, and Y. Ozdemir, Kinetics and mechanism of removal of methylene blue by adsorption onto perlite, *J. Hazard. Mater.* 2004, *109*, pp. 141–148.
- K.V. Kumar, Adsorption isotherms for basic dyes onto low cot adsorbents, *Res. J. Chem. Environ.* 2002, *6*, pp. 61–65.
- D. Gosh and G. Bhattacharya, Adsorption of methylene blue on kaolinite, *Appl. Clay Sci.* 2002, *20*, 295–300.
- C. Namasiayam, M.D. Kumar, K. Selvi, R.A. Begum, T. Vanathi, and R.T. Yamuna, 'Waste' coir pith–a potential biomass for the treatment of dyeing wastewaters, *Biomass Bioenergy* 2001, *21*, pp. 477–483.
- I.A. Rahman and B. Saad, Utilization of guava seeds as a source of activated carbon for removal of methylene blue from aqueous solution, *Malays. J. Chem.* 2003, *5*, pp. 8–14.
- P. JanoÇs, Sorption of basic dyes onto iron humate, *Environ. Sci. Technol.* 2003, 37, pp. 5792–5798.
- 15. S.D. Khattri and M.K. Singh, Color removal from synthetic dye wastewater using a biosorbent, *Water Air Soil Pollut.* **2000**, *120*, pp. 283–294.
- A. Gu^{*}rses, S. Karaca, C[']. DogØar, R. Bayrak, A. Acikyildiz, and M. Yalcin, Determination of adsorptive properties of clay/water system: methylene blue sorption, *J. Colloid Interface Sci.* 2004, *269*, pp. 310–314.
- 17. S. Wang, Z.H. Zhu, A. Coomes, F.

Haghseresht, and G.Q. Lu, The physical and surface chemical characteristics of activated carbons and the adsorption of methylene blue from waste water, *J. Colloid Interface Sci.* **2005**, *284*, pp. 440–444.

- C. Namasivayam and S. Sumithra, Removal of direct red 12B and methylene blue from water by adsorption onto Fe(III)/Cr(III) hydroxide, an industrial solid waste, *J. Hazard. Mater.* 2005, *B92*, pp. 263–274.
- V.K. Garg, M. Amita, R. Kumar, and R. Gupta, Basic dye(methylene blue) removal from simulated wastewater by adsorption using Indian rosewood sawdust: a timber industry waste, *Dyes and Pigments* 2004, 63, 243– 250.
- 20. N. Kannan and M.M. Sundaram, Kinetics and mechanism of removal of methylene blue by adsorption on various carbons a comparative study, *Dyes and Pigments* **2001**, *51*, pp. 25–40.
- M.C. Ncibi, B. Mahjoub, and M. Seffen, Kinetic and equilibrium studies of methylene blue biosorption by Posidonia oceanica (L.) fibres, *J. Hazard. Mater.* 2007, *139*, pp. 280–285.
- M. DogØan, M. Alkan, A. Tu[°]rkyilmaz, and Y. O[°] zdemir, Kinetics and mechanism of removal of methylene blue by adsorption onto perlite, *J. Hazard. Mater.* B 2004, *109*, pp. 141–148.
- K.G. Bhattacharyya and A. Sharma, Kinetics and thermodynamics of methylene blue adsorption on Neem (Azadirachta indica) leaf powder, *Dyes and Pigments* 2005, *65*, pp. 51–59.
- S. Wang, L. Li, H. Wu, and Z.H. Zhu, Unburned carbon as a low-cost adsorbent for treatment of methylene blue-containing wastewater, *J. Colloid Interface Sci.* 2005, 292, pp. 336– 343.
- I. Langmuir, The constitution and fundamental properties of solids and liquids, *J. Am. Chem. Soc.* **1916**, *38*, pp. 2221–2295.

276