

ORIENTAL JOURNAL OF CHEMISTRY

An International Open Access, Peer Reviewed Research Journal

www.orientjchem.org

ISSN: 0970-020 X CODEN: OJCHEG 2022, Vol. 38, No.(5): Pg. 1250-1254

The Reaction of (2-oxo-2-phenyl-ethyl sulfanyl)-acetic acid with Chalcones: Double Michael Addition-Aldol Reaction Formation of Unexpected (5-Benzoyl-2-hydroxy-2,4-6triphenyl-cyclohexyl)-phenyl-methanone

TEVARAJ SURIYAKALA and GURUSAMY RAVINDRAN*

Department of Chemistry, Cardamom Planters' Association College, Bodinayakanur -625513. Madurai Kamaraj University, Madurai. TamilNadu. India. .*Corresponding author E-mail: gururguru77@gmail.com

http://dx.doi.org/10.13005/ojc/380521

(Received: September 05, 2022; Accepted: October 07, 2022)

ABSTRACT

A greener approach one-pot reaction of (2-oxo-2-phenyl-ethyl sulfanyl)-acetic acid with chalcones in presence of a base to afford an unexpected (5-Benzoyl-2-hydroxy-2,4-6-triphenyl-cyclohexyl)-phenyl-methanone product. The reaction proceeds via sequential double Michael addition-aldol reaction mediated three consecutive C-C bonds are formed in one pot. The procedure has a short reaction time, easy workup, and moderate yield of products. The structure of all synthesized compounds was determined by using ¹HNMR and ¹³CNMR Spectral analysis.

Keywords: Chalcone, Solid-state, Michael addition, Aldol reaction, ¹HNMR, ¹³CNMR.

INTRODUCTION

A traditional and essential carbon-carbon bond formation reaction is the Michael addition of carbon nucleophiles to olefins with a deficiency in electrons¹. The synthesis of organic materials has made considerable use of this reaction and its near relatives². Michael additions are typically carried out in a suitable solvent with a strong base present, either at room temperature or at high temperatures³. The Michael reaction has recently been found to be facilitated by unconventional techniques like carrying out the reaction on the surface of a dry medium⁴ or while being exposed to microwave radiation⁵. It is a "green Chemistry" reaction that is accomplished without the use of solvents and produces little or no by-products⁶.

Chalcone is one of the good Michael acceptors. Chalcones are a member of a large group of substances that are found in practically all vascular plants, including their roots, flakes, and seeds in addition to their terrestrial components. Chalcones are precursors to flavonoids and are essential for the manufacture of those compounds⁷. Different chalcones exhibit a

This is an <a>Open Access article licensed under a Creative Commons license: Attribution 4.0 International (CC- BY). Published by Oriental Scientific Publishing Company © 2018



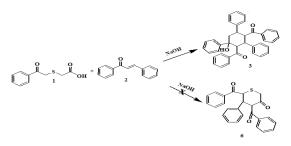
wide spectrum of pharmacological activity depending on the pattern of substitution on the two aromatic rings⁸. Among them include cytotoxic, antiprotozoal⁹, antibacterial, antifungal¹⁰, and anticancer¹¹ properties. Recent years have seen a rise in interest in chalcones and bischalcones' antimalarial properties¹². All of these characteristics make for desirable synthetic targets, and even more significantly, they have been widely used as intermediates in the synthesis of heterocyclic and carbocyclic systems.

Michael additions have recently been used in several tandem reactions that help build carbon skeletons. Sabita Nayak and co-workers¹³ reported chalcone products through the recent advances of organocatalytic enantioselective Michael addition to chalcone. One of the reactant molecules (2-oxo-2phenyl-ethyl sulfanyl)-acetic acid is applied to the limited amount of research. Gamal Abdel-Nasser Gohar co-workers¹⁴ published the kinetic studies of the reaction of phenacyl bromide derivatives with sulfur nucleophiles.

Given the above data, the present investigation was undertaken, and an efficient and green approach synthesis of unexpected (5-Benzoyl-2-hydroxy-2,4-6-triphenyl-cyclohexyl)-phenylmethanone was reported by using (2-oxo-2-phenylethyl sulfanyl)-acetic acid **1** and chalcones **2**.

RESULTS AND DISCUSSION

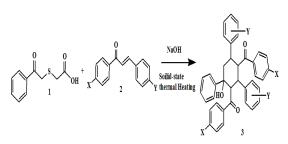
As part of our ongoing research on the synthesis of novel heterocyclic molecules¹⁵. We have investigated the interaction between, α , β -unsaturated carbonyl compounds and (2-oxo-2-phenyl-ethyl sulfanyl)-acetic acid 1. In the past, a similar reaction between chalcone and diphenacyl aniline produced a substantially substituted piperidine derivative¹⁶. In the current instance, we anticipate that a Michael addition-aldol condensation sequence will result in such a domino reaction, producing 4,6-dibenzoyl-5phenyl-dihydro-thiopyran-3-one 6. Interestingly, the reaction between (2-oxo-2-phenyl-ethyl sulfanyl)acetic acid 1 with chalcones and a base to obtained the unexpected product 3. The resultant product is (5-Benzoyl-2-hydroxy-2,4-6-triphenyl-cyclohexyl)phenyl-methanone 3 (Scheme 1)



Scheme 1. Unexpected formation of 3

In the first approach for the preparation of (2-oxo-2-phenyl-ethyl sulfanyl)-acetic acid **1**. It is prepared by the addition of sodium hydroxide solution to one equivalent of thioglycolic acid and one equivalent of phenacyl bromide in solid-state thermal heating to yield the corresponding **1**. Claisen Schmidt condensation, in which aromatic aldehydes and acetophenones are condensed, is the typical method for producing chalcones¹⁷⁻¹⁹. Two aromatic rings are present in this compound class, joined by a three-carbon bridge, along with a keto carbonyl group and one, α , β -unsaturation²⁰.

The synthesis of cyclohexanol derivatives **3** was performed by reaction between an equimolar mixture of (2-oxo-2-phenyl-ethyl sulfanyl)-acetic acid **1** and various chalcones **2** in the presence of sodium hydroxide as a base under the solid-state thermal heating with moderate yield in short reaction time. The synthetic protocol for the formation of product **3** was presented in Scheme 2.

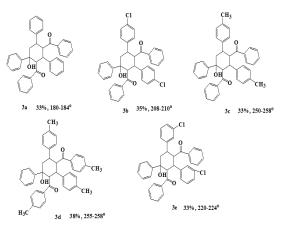


Scheme 2. Synthesis of (5-Benzoyl-2-hydroxy-2, 4-6-triphenyl-cyclohexyl)-phenyl -methanone 3

Table 1: X, Y of (5-Benzoyl-2-hydroxy-		
2,4-6-triphenyl-cyclohexyl)-phenyl-		
methanone 3		

Sr. No	х	Y
1	н	н
2	Н	p-Cl
3	Н	p-CH ₃
4	p-CH ₃	p-Cl p-CH ₃ p-CH ₃ m-Cl
5	H	m-Cl

Yield and Melting point of product 3



We inserted several substituents at various chalcone locations using the established reaction technique, such as p-Chloro, m-Chloro, p-methyl, and p-methoxy groups which were reacted with (2-oxo-2-phenyl-ethyl sulfanyl)-acetic acid 1 to generate cyclohexanol derivatives**3**. The outcome demonstrated that the aromatic chalcone rings' electron-withdrawing and electron-

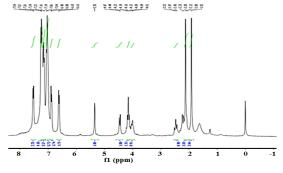


Fig. 1. ¹HNMR Spectrum (5-Benzoyl-2-hydroxy-2-phenyl-4,6-di-p-tolyl-cyclohexyl)-phenyl-methanone (3c)

The plausible mechanism for the formation of (5-Benzoyl-2-hydroxy-2,4-6-triphenyl-cyclohexyl)-phenyl-methanone **3** was explained in Scheme **3**. The First carbanion generated by the addition of base to sulfonylacetic acid **1**, followed by the carbanion first Michael addition to chalcone to form an intermediate of symmetrical 1,5-diketones **4** and the thioglycolic acid group (-HSCH₂COOH) is eliminated. The 1,5-diketone followed the second Michael addition with chalcone to afford another intermediate **5**. Finally, the intermediate of **5** is followed by aldol reaction cyclization to form cyclohexyl derivatives of **3**.

donor substituents both produced same product with reasonable yields. Chemical structures of synthesized compounds **3** were characterized by ¹HNMR and ¹³CNMR spectroscopic analysis.

In the ¹HNMR spectrum of 3c (Fig. 1) assigned two singlet signals at 1.92 and 2.12ppm assignable for two -CH₂ proton, respectively, three of the doublets at 2.20-2.23, 4.01-4.04, and 4.44-4.47 ppm with J-value 9Hz for cyclohexyl ring protons and one triplet signal at 2.43-2.52ppm and one multiple signals at 4.09-4.22ppm also protons of cyclohexanol ring protons. The aromatic protons appear at three doublets in 6.61, 6.88, 7.52 ppm and multiplets in 7.04, 7.14, and 7,22 ppm respectively. The broad singlet appears at 5.35 indicating one OH group is present in the cyclohexanol ring. In ¹³CNMR spectrum of 3c (Fig. 2) showed the characteristic signals at 204.0 and 207.0ppm assigned for two carbonyl carbons. The cyclohexanol ring six carbons appear at 43.3, 46.4, 48.0, 57.3, 57.4, and 75.7ppm. The five aromatic ring carbons appear between 125.2 to 146.2ppm.

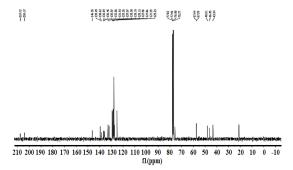
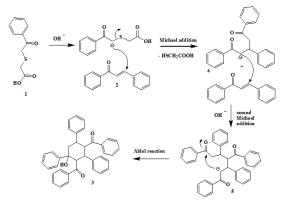


Fig. 2. ¹³CNMR Spectrum (5-Benzoyl-2-hydroxy-2-phenyl-4,6-di-p-tolyl-cyclohexyl)-phenyl-methanone (3c)



Scheme 3. Proposed mechanism of formation of (5-Benzoyl-2-hydroxy-2,4-6-triphenyl-cyclohexyl)-phenyl-methanone 3

EXPERIMENTAL

Starting compound **1** and **2** preparation reagents and solvents were purchased from the suppliers and used directly in the experiment. Melting point was measured on a Melting point instrument. ¹H and ¹³C NMR spectra were recorded on a Bruker 300 MHz Spectrometer. The solvent used for the NMR spectrum was CDCl₃ and TMS was used as the internal standard. TLC was performed on silica gel-G

General Procedure for the synthesis of 3

A mixture of (2-oxo-2-phenyl-ethyl sulfanyl) -acetic acid (1, 1 mmol), chalcone (2, 1mmol) and sodium hydroxide (2 mmol) was heated in 15 min. at 80°C. After completion of the reaction (checked by Thin Layer Chromatography) the mixture was cooled to RT, the solid products were filtered and then recrystallized from ethanol to give pure compounds **3**. Products have been characterized by melting points and NMR spectroscopy. Spectra data of all products are presented as follows.

(5-Benzoyl-2-hydroxy-2,4,6-triphenyl-cyclohexyl) -phenyl-methanone (3a)

White solid, ¹HNMR: 2.23-2.27 (d, 1H, J=12Hz), 2.47-2.56 (t, 1H, J=12Hz), 4.06-4.09 (d, 1H, J=9Hz), 4.17-4.23(t, 2H, J=9Hz), 4.48-4.51(d, 1H, J=9Hz), 5.40 (s, OH), 6.71-6.73 (d, 1H, J=6Hz), 6.80-6.83 (d, 2H), 7.04-7.44 (m, 19H), 7.54-7.56 (d, 3H)ppm. ¹³CNMR: 43.7, 46.2, 48.4, 57.1, 75.7, 125.2, 127.0, 127.2, 127.3, 127.7, 127.9, 128.0, 128.1, 128.3, 128.4, 128.5, 128.7, 129.0, 132.1, 133.0, 138.5, 139.0, 139.3, 142.4, 146.2, 203.9, 207.5ppm.

[5-Benzoyl-4,6-bis-(4-chloro-phenyl)-2-hydroxy-2-phenyl-cyclohexyl]-phenyl-methanone (3b)

White solid, ¹HNMR: 2.19-2.20 (d, 1H, J=3Hz), 2.24-2.45 (t, 1H), 4.09-4.16(m, 3H), 4.42-4.46 (d, 1H, J=12Hz), 5.32 (s, OH), 6.79-6.82 (d, 2H, J=9Hz), 7.05-7.12 (m, 10H), 7.18-7.45 (m, 9H), 7.51-7.54 (d, 2H)ppm. *13*CNMR: 30.0, 43.1, 46.1, 47.8, 56.9, 75.6, 125.1, 127.5, 127.7, 128.0, 128.0, 128.2, 1286, 128.9, 129.6, 132.7, 132.8, 133.1, 133.3, 137.5, 138.2, 138.8, 140.8, 145.8, 203.2, 207.0ppm.

(5-Benzoyl-2-hydroxy-2-phenyl-4,6-di-p-tolylcyclohexyl)-phenyl-methanone (3c)

White solid, ¹HNMR: 1.92 (s, 3H), 2.12 (s, 3H), 2.20-2.23 (d, 1H, *J*=9Hz), 2.43-2.52 (t, 1H, *J*=12Hz), 4.01-4.04(d, 1H, *J*=9Hz), 4.09-4.22(m, 2H),

4.44-4.47(d, 1H, *J*=9Hz), 5.35 (s, OH), 6.61-6.63 (d, 2H, *J*=6Hz), 6.80-6.83 (d, 2H), 7.04-7.44 (m, 19H), 7.54-7.56 (d, 3H)ppm. *13*CNMR: 43.3, 46.4, 48.0, 57.3, 57.4, 75.7, 125.2, 127.0, 127.2, 127.3, 127.7, 127.9, 128.0, 128.1, 128.3, 128.4, 128.5, 128.7, 129.0, 132.1, 133.0, 138.5, 139.0, 139.3, 142.4, 146.2, 204.0, 207.0ppm.

[2-Hydroxy-5-(4-methyl-benzoyl)-2-phenyl-4,6-dip-tolyl-cyclohexyl]-p-tolyl-methanone (3d)

White solid, ¹HNMR: 1.91(s, 3H), 2.12 (s, 3H), 2.15(s, 3H), 2.20(s, 3H), 2.26-2.46 (m, 2H), 3.98-4.02 (d, 1H, J=12Hz), 4.11-4.13 (d, 2H, J=6Hz), 4.40-4.43 (d, 1H, J=9Hz), 5.43(s, OH), 6.60-6.62 (d, 2H, J=6Hz), 6.83-7.01 (m, 9H), 7.12-7.22 (m, 8H), 7.39-7.42 (d, 2H, J=9Hz)ppm. ¹³CNMR: 21.0, 21.2, 21.7, 21.8, 43.3, 46.8, 48.0, 56.9, 75.7, 128.4, 128.5, 128.7, 128.9, 129.1, 129.2, 136.2, 136.3, 136.5, 136.6, 136.8, 139.7, 143.7, 204.0, 207.0pm.

[5-Benzoyl-4,6-bis-(3-chloro-phenyl)-2-hydroxy-2-phenyl-cyclohexyl]-phenyl-methanone: (3e)

White solid, ¹HNMR: 2.21-2.26(d, 1H, *J*=15Hz), 2.40-2.48 (t, 1H, *J*=12Hz), 3.56-4.15 (m, 3H), 4.44-4.48 (d, 1H, *J*=12Hz), 5.38 (s, OH), 6.70-6.76 (t, 4H, *J*=12Hz), 6.96-7.00 (d, 2H, *J*=12Hz), 7.09-7.27(m, 10H), 7.30-7.56 (m, 7H)ppm. ¹³CNMR: 43.1, 45.8, 47.7, 56.0, 56.2, 75.2, 124.6, 126.5, 127.0, 127.1, 127.3, 127.7, 127.8, 128.0, 128.3, 129.5, 129.8, 132.4, 133.0, 134.0, 134.2, 136.7, 137.8, 138.4, 140.8, 144.0, 145.3, 148.5, 202.5, 206.5ppm.

CONCLUSION

We have described a productive solid-phase interaction of (2-oxo-2-phenyl-ethyl sulfanyl)-acetic acid 1 with chalcones 2 in presence of a base to afford an unexpected (5-Benzoyl-2-hydroxy-2,4-6triphenyl-cyclohexyl)-phenyl-methanone product. The reaction proceeds via a sequential double Michael addition-aldol reaction mediated by three successive C-C bond creations in one pot. The procedure has a short reaction time, easy workup, and moderate yield of products. Additionally, the straight forward work-up process and solvent-free surroundings offer an environmentally responsible method.

ACKNOWLEDGMENT

No specific grant was given to this research by funding organizations in the public, private, or not-for-profit sectors.

REFERENCES

- (a) Gawley. R.E. Synthesis, 1976, 777. (b) Jung, M.E. *Tetrahedron.*, **1976**, *32*, 3. (c) Peters, J. A *Synthesis.*, **1979**, 321.
- Jung, M.E. Comprehensive organic synthesis (eds), B.M. Trost and Fleming (Oxford: Pergamon Press)., **1993**. *4*, 1-68.
- 3. Bergmann. E.D.; Ginsburg, D.; Pappo, R, *Organic React.*, **1959**, *10*, 179.
- 4. (a) Ranu, B,C.; Bhar, S.; *Tetrahedron.*, **1992**, 48, 1342. (b).Ranu, B.C.; Bhar, S.; Sarkar, D.C. *Tetrahedron Lett.*, **1991**, *32*, 2811.
- Romanova, N.N.; Gravis, A.G.; Sharidullina, G.M.; Leshcheva, I. F.; Bundle, Y.G. Mendeleev Commun., 1997, 213.
- 6. Nagendrappa, G. Resonance, 2002, 59.
- Mojzisa, J.; Varinskaa, L.; Mojzisovab, G.; Kostova, I.; Mirossaya, L.; *Pharmacological Research.*, 2008, *57*, 259-265.
- (a). Nowakowska, Z.; Dzia, B.K.; Schroede, G.; *Eur. J. Med. Chem.*, **2008**, *43*, 707-713.
 (b).Chimenti, F.; Fioravanti, R.; Bolasco, A.; Chimenti, P.; Secci, D.; Rossi, F.; Yanez, M.; Orallo, F.; Ortuso, F.; Alcaro, S.; *J. Med. Chem.*, **2009**, *52*, 2818-2824.
- Tsukiyama, R.I.; Katsura, H.; Tokuriki, N.; Kobayashi, M. Antimicrob. Agents Chemother., 2002, 46, 1226-1230.
- 10. Lahtchev, K.L.; Batovska, D.I.; Parushev, S.P.; Ubiyvovk, V.M.; Sibirny, A.A.; *Eur. J. Med. Chem.*, **2008**, *43*, 2220-2228.
- (a). Won, S.J.; Liu, C.T.; Tsao, L.T.; Weng, J.R.; Ko, H.H.; Wang, J.P.; Lin, C.N. *Eur. J. Med. Chem.*, **2005**, *40*, 103-112. (b). Bandgar, B.P.; Gawande, S.S.; Bodade, R.G.; Totre, J.V.; Khobragade, C.N. *Bioorg. Med. Chem.*, **2010**, *18*, 1364-1370.

- 12. Ram, V.J.; Saxena, A.S.; Srivastava, S.; Chandra, S. *Bioorg. Med. Chem. Lett.*, **2000**, *10*, 2159-2161.
- Sabita Nayak, Subhendu Chakroborty, SujitlalBhakta, Pravati panda, Seetaram Mohapatra, *Res. Chem. Intermed.*, 2016, 42, 2731-2747.DOI: https://doi.org/10.1007/ s11164-015-2193-0.
- Gamal Abdel-Nasser Gohar, Sherine Nabil Khattab, Omaima Osman Farahat, Hosam Hassan Khalil, *J. Phys. Org. Chem.*, **2012**, *25*, 343-350. DOI: 10.1002/poc.1921
- (a). G. Ravindran, Nidhin Paul. S.Muthusub ramanian, S. Perumal, *J. Sulfur. Chemistry.*, **2008**, *29*, 575 (b). G. Ravindran, N. G. Renganathan, *Org. Commun.*, **2010**, *3*, 76. (c). G. Rajmohan, R. Shanmugam, A. Elangovan, R. K. Sankaranarayanan, G. Ravindran, P. Dineshkumar, G. Arivazhagan, *Journal of Molecular Structure.*, **2022**, *1251*, 132028.
- 16. Ravindran, G.Muthusubramanian, S.; Perumal, S. *Arkivoc.*, **2008**, (*xiii*), 57.
- Amanaganti, J.; Subhashini, N. Potential Biological Activity of Chalcones: A Review. *Int. J. Chem. Sci.*, **2013**, *11*(3), 1335-1341.
- 18. Wang, Z. Claisen-Schmidt condensation. Compr. Org. Name React. Reagents., 2010, 660-664.
- Dong, F.; Jian, C.; Zhenghao, F.; Kai, G.; Zuliang, L. *Catal. Commun.*, **2008**, *9*, 1924-1927. DOI: doi.org/10.1016/j.catcom.2008. 03.023.
- Custodio, J. M. F.; Faria, E. C. M.; Sallum, L.O.; Duarte, V.S.; Vaz, W.F.; DeAquino, G.L.B.; Carvalho, P.S.; Napolitano, H.B. *J. Braz. Chem. Soc.*, **2017**, *28*(11), 2180-2191. DOI: dx.doi.org/10.21577/01103.20170067.

1254