

ORIENTAL JOURNAL OF CHEMISTRY

An International Open Free Access, Peer Reviewed Research Journal

www.orientjchem.org

ISSN: 0970-020 X CODEN: OJCHEG 2016, Vol. 32, No. (2): Pg. 1187-1192

The Effects of TiO₂ Nanoparticles over Time on the Physical and Mechanical Properties of White Cotton Fabrics and Fabrics Died with Reactive Dyes

MOHAMMADREZA MIRKHAN¹, MOHAMMAD ESMAIL YAZDANSHENAS², RAMIN KHAJAVI³ and MOHAMMAD MIRJALILI⁴

 ¹PhD. Candidate in Textile Engineering, Department of Polymer and Textile, Yazd Branch, Islamic Azad University, Yazd, Iran.
²Faculty member at Textile Engineering, Department of Polymer and Textile, Yazd Branch, Islamic Azad University, Yazd, Iran.
³Department of Polymer and Textile, South Tehran Branch, Islamic Azad University, Tehran, Iran.
⁴Department of Polymer and Textile Engineering, Yazd Branch, Islamic Azad University, Yazd, Iran.
*Corresponding author E-mail: enoor_2006@yahoo.com

http://dx.doi.org/10.13005/ojc/320245

(Received: March 12, 2016; Accepted: April 19, 2016)

ABSTRACT

Today, nanoparticles of titanium are used mainly in the textile industry. Examples of it can be named as cultivation of nanoparticles of titanium on polyester cotton fabrics, with features as white-washing, self- cleaning and also the effect of TiO_2 on the dyed textiles with natural dyes as well as the effect of commodities reactive to increase the brightness and transparency of them. But, as this procedure has the added benefits, it will sure have some disadvantages and thus, the aim of this project is to study the effects of nano- TiO_2 in the passage of time, at different times over the physical and mechanical properties of checked cotton fabrics. And even the study of dyed fabrics with natural dyes in reactive so that it can examine the beneficial and harmful effects of the degradation and also check the results on the Cotton Nano TiO₂ Fabric.

Keywords: Textile, Dyed Fabrics, Nano Tio, Fabric, Nano particles of Titanium.

INTRODUCTION

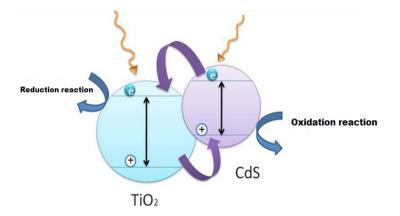
The main challenge for the textile industry today is modify production methods, so they are more ecologically friendly at a competitive price, by using safer dyes and chemicals and by reducing cost of effluent treatment/ disposal¹. Dyes are introduced into the environment as a result of several man-made activities1. The textile industry accounts for the largest consumption of dyestuffs, at nearly 80% (Easton J.R). The use of solar radiation for the photocatalytic oxidation of organic contaminants in waste water is fast developing application². In this regard, the heterogeneous photocatalytic oxidation processes has been extensively used in the literature for the degradation of dyes^{3,4}. Photocatalytic treatments are based on in situ generation of highly reactive hydroxyl radicals. These radicals are high oxidant species; they attack the most of organic molecules. They are also characterized by low selectivity of attack which is useful characteristic for an oxidant used in wastewater treatment. In the last decade, most attention has been given to TiO, due to its high photocatalytic activity, low cost, nontoxicity and high stability in aqueous solution³. Nanoparticles TiO₂ is generally considered to be the best photocatalyst and has the ability to detoxificate water from a number of organic pollutants⁵. Many studies have been reported related with textile dye and textile wastewater degradation using TiO₂ as a catalyst⁶⁻⁸. Only a handful studies have been attempted which

compare the efficiency of different catalysts for a particular dye under identical conditions⁹⁻¹³.

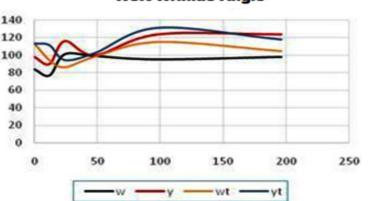
In this project it is tried to assess the impact of the TiO_2 nanoparticles over the passage of time, at different times on the physical and mechanical properties of cotton fabrics. And even it tries to study dyed fabrics with natural dyes in reactive dyes, so that it can check the degradation and also beneficial and harmful effects on the TiO₂ Nano cotton fabric.

Coupling of two semiconductors

Coupling of two semiconductors with different energy levels causes more effective separation of the charge. Hole created in the layer of cadmium sulfide capacity remains, but the electrons immigrate to the conduction band of titanium dioxide







Weft Wrinkle Angle

Fig. 2: Crease recovery in the weft direction among the samples of white, yellow, white treated with TiO, and yellow treated with TiO, under UV

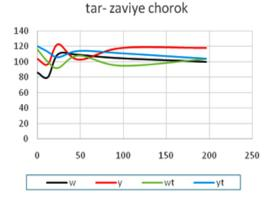


Fig. 3: Crease recovery in the warp direction among the samples of white, yellow, white treated with TiO_2 and yellow treated with TiO_2 under UV

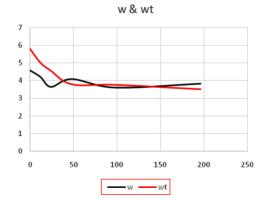


Fig. 4: Comparing the flexural stiffness between original white samples with white samples treated with TiO₂ under UV

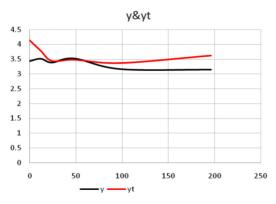


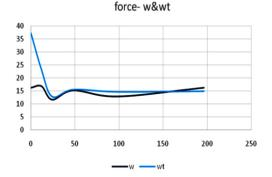
Fig. 5: Comparing the flexural stiffness dyed (yellow) samples with dyed (yellow) samples treated with TiO, under UV

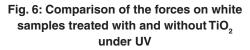
that has lower levels and causes the separation of the charge and improvement the efficiency of optical catalyst (Fig. 1)

Research goals

The overall objective of this study was to achieve the following results:

- 1. Determining the decline of mechanical properties of fabric with nano-TiO₂ particles over the time of at least 6 months.
- Determining the effect of TiO₂ nanoparticles on dyed fabrics with reactive dyes over time
- 3. Comparing normal light radiation and UV light falling on the physical and mechanical properties of white and dyed fabrics as well as fabrics containing TiO₂ nanoparticles





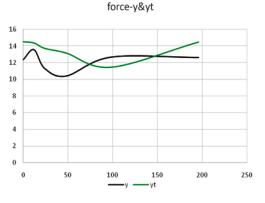
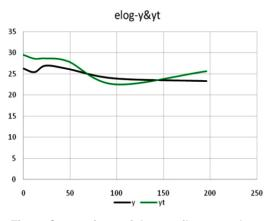
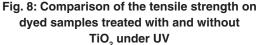


Fig. 7: Comparison of the forces on dyed (yellow) samples treated with and without TiO₂ under UV





elog-w&wt

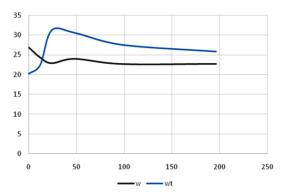


Fig. 9: Comparison of the tensile strength on white samples treated with and without TiO₂ under UV

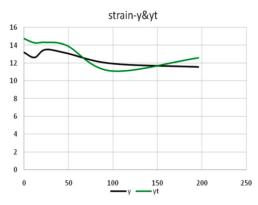


Fig. 10: Comparison of the strain on dyed samples treated with and without TiO, under UV

Hypotheses

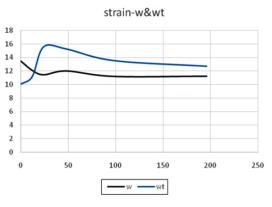
- It is assumed that nano-TiO₂ particles for their photo-catalytic properties and because they result in oxidation and reduction reactions, they can affect the physical and mechanical properties of fibers, and that the fibers are classified in the organic materials category, this hypothesis is strengthened because organic materials are more sensitive in compare with oxidizers and regenerative inorganic materials¹⁴⁻¹⁸.
- On the other hand, since the TiO₂ has photocatalytic properties, it can affect the stability of the light on colored fabrics. Especially, if light of stability was tested by lamps with UV spectrum such as xenon lamps.

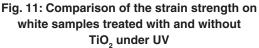
Data collection tools

Test collection tools in this research included: tables, sampling, laboratory and online databases and articles.

Findings from data analysis Back from wrinkles

Figure 2 shows the crease recovery in the weft direction among the samples of white, yellow, white treated with TiO_2 and yellow treated with TiO_2 under UV and figure 3 shows the crease recovery in the warp direction among the samples of white, yellow, white treated with TiO_2 and yellow treated with TiO_2 under UV¹⁹⁻²¹.





Flexural stiffness

According to figure 4 and 5, flexural stiffness of white fabrics operations has decreased a lot with increasing duration of UV, but after 48 minute intervals, samples go on a uniformity process.

Samples with $\mathrm{TiO}_{\rm 2}$ have had more flexural stiffness.

Strength gauge

According to figures 6 to 11, the tensile strength and force and strain in dyed samples,

CONCLUSION

The results from the experiments are as follows:

- 1. The results showed that TiO_2 caused the white samples fading out more i. e. The presence of TiO_2 in white samples has led to higher reflection.
- 2. The presence of TiO₂ has led to more reflection on the yellow stuff.

- UV operations in samples without TiO₂ have increased the color strength.
- UV operations in the presence of TiO₂ decreased the strength of color and led to reflectance in samples.
- 5. The force level in dyed samples was higher and also, the samples with TiO_2 had less force.
- 6. The tensile strength is greater in dyed samples, but by adding TiO₂ this trend has reversed. The strain in white samples was higher and by adding TiO₂ this trend has been reversed.
- 7. The tensile strength, force and strain in dyed samples, initially in a period of 48 minutes in samples with TiO₂ were higher than in samples without TiO₂. But after a period of 48 minutes, it was reversed. So that after 196 minutes, this trend continued almost to its original state with a slight slope. After 98 minutes, the trend goes on a stable process.
 - The samples containing TiO_2 had more flexural stiffness.

REFERENCES

- Poulios I. & Aetopoulou I., Photocatalytic Degradation of the Textile Dye Reactive Orange 16 in the Presence of TiO₂ Suspensions, *Environmental Technology*, **2010**, *20*, 479-487.
- Azbar N., Yonar T. & Kestioglub K., Comparison of various advanced oxidation processes and chemical treatment methods for COD and color removal from a polyester and acetate fiber dying effluent, *Chemosphere*, 2004, 55, 35-43.
- Wu C., Chang C. & Kuo C., Decolorization of Procion Red MX-5B in electrocoagulation (EC),UV/TiO₂ and ozone-related systems, *Dye & pigment*, **2006**, 187-194.
- 4. Kansal S.K., Singh M. & Sud D., Studies on photodegradation of two commercial dyes in aqueous phase using different photocatalysts, *Journal of Hazardous Materials*, **2007**, *141*, 581-590.
- Guendy H. R., Enhancing of Textile Wastewater Treatment Using Different Catalysts for Advanced Oxidation Process, *Journal of*

Basic and Applied Sciences, **2009**, 4046-4052.

- Kuo W.S. and Ho P. H., solar photocatalytic decolorization of dyes in solution With TiO₂ film, *Dyes and Pigments*, **2006**, *71*, 212-217.
- Soutsas K., Karayannis V., Poulios I., Riga A., Ntampegliotis K., Spiliotis X., Papapolymerou G., Decolorization and degradation of reactive azo dyes via heterogeneous Photocatalytic processes, *Desalination*, **2010**, *250*, 345-350.
- Barakat M.A., Adsorption and photodegradation of Procion yellow H-EXL dye in textile wastewater over TiO₂ suspension, *J Hydroenvironment Res*, 2011, *5*, 137-142.
- 9. Easton J.R, The dye maker's view; *Journal: color in dye house effluent*, **1995**, *89*, 9-12.
- Hu C. and Wang Y., "Decolorization and biodegradability of photocatalytic treated azo dyes and wool textile wastewater", *Chemosphere*, **1999**, *39*: 2107-15.
- 11. Kansal S.K., Singh M. & Sud D., Studies on

1191

photodegradation of two commercial dyes in aqueous phase using different photocatalysts, *Journal of Hazardous Materials*, **2007**, *141*, 581-590.

- 12. Pokharna S. & Shrivastav R., Photocatalytic Treatment of Textile Industry Effluent Using Titanium Oxide. *Inter. J Recent Research & Review*, **2013**, *4*, 2-10.
- Ram c., Ravi Kant Pareek R. K. & Singh V., Photocatalytic Degradation of Textile Dye by Using Titanium Dioxide Nanocatalyst, *Inter. J. Theoretical & Applied Sciences*, **2012**, 4(2), 82-88.
- 14. Thangavel Akkini Devi, , Narayanan Ananthi, Thomas Peter Amaladhas, Photobiological synthesis of noble metal nanoparticles using Hydrocotyle asiatica and application as catalyst for the photodegradation of cationic dyes, *J Nanostruct Chem*, **2016**, *6*, 75–92.
- 15. Atefeh Amini, Salar Zohoori, Azadeh Mirjalili, Loghman Karimi, Abolfazl Davodiroknabadi, Improvement in physical properties of paper fabric using multi-wall carbon nanotubes, *J Nanostruct Chem*, **2014**, *4*,103.
- 16. Mohammad Amdad Ali, Mahmudur Rahman Idris and Md Emran Quayum, Fabrication of ZnO nanoparticles by solutioncombustion method for the photocatalytic degradation of organic dye, *J Nanostruct Chem*, **2013**, *3*,36.

- 17. Mohammad Mirjalili, Niloofar Yaghmaei and Marjan Mirjalili, Antibacterial properties of nano silver finish cellulose fabric, *J Nanostruct Chem*, **2013**, *3*,43
- 18. Karim Zare, Vinod Kumar Gupta, Omid Moradi, Abdel Salam Hamdy Makhlouf, Mika Sillanpa"a", Mallikarjuna N. Nadagouda, Hamidreza Sadegh, Ramin Shahryarighoshekandi, Angshuman Pal, Zhou-jun Wang, Inderjeet Tyagi, Maryam Kazemi, A comparative study on the basis of adsorption capacity between CNTs and activated carbon as adsorbents for removal of noxious synthetic dyes: a review, J Nanostruct Chem, 2015, 5, 227–236.
- Somayeh Sohrabi, Faranak Akhlaghian, Surface investigation and catalytic activity of iron-modified TiO₂, *J Nanostruct Chem*, **2016**, *6*, 93–102.
- S. Mahmood Fatemi, Masumeh Foroutan, Recent developments concerning the dispersion of carbon nanotubes in surfactant/ polymer systems by MD simulation, J Nanostruct Chem, 2016, 6, 29–40.
- 21. Mohammad Mirjalili, , Mina Abbasipour, Comparison between antibacterial activity of some natural dyes and silver nanoparticles, *J Nanostruct Chem*, **2013**, *3*: 37.