

ORIENTAL JOURNAL OF CHEMISTRY

An International Open Free Access, Peer Reviewed Research Journal

ISSN: 0970-020 X CODEN: OJCHEG 2016, Vol. 32, No. (1): Pg. 591-599

www.orientjchem.org

Thermodynamic Study of Cr⁺³ lons Removal by "MnO₂/MWCNT" Nanocomposite

SHIMA MOHAMMADKHANI^{1*}, M. R. GHOLAMI^{1,2} and M. AGHAIE³

¹Chemistry Department, Science and Research Branch, Islamic Azad University, Tehran, Iran.

²Faculty of Chemistry, Sharif University of Technology, Tehran, Iran.
³Faculty of Chemistry, North Tehran Branch, Islamic Azad University, Tehran, Iran.
*Corresponding author E-mail: shima_mohammadkhani@yahoo.com

http://dx.doi.org/10.13005/ojc/320167

(Received: July 27, 2015; Accepted: February 15, 2016)

ABSTRACT

In this research "MnO2/MWCNT" nanocomposite was prepared firstly and then it was used as an adsorbent for Cr⁺³ ions removal from aqueous solutions. Our results showed that the prepared nanocomposite from modified multi-wall carbon nanotube and MnO₂ has a good capacity for Cr⁺³ removal from aqueous solution. Morphology and Crystallinity of the modified MWCNT before and after deposition on MnO₂ were examined by SEM and XRD. In turn, the experimental results were examined according to the Langmuir, Freundlich and Temkin Isotherms and Freundlich isotherm represented our experimental results.

Key words: Adsorption; Adsorbent; Isotherm; MnO₂/MWCNT.

INTRODUCTION

Main reason causes environmental problems are toxic metal ions. Chromium is one of the most hazardous heavy metals¹. It affects on human health, some problems that caused by chromium (III) are as fallow; lung cancer, kidney and liver damage, skin rashes and also it affects human physiology². Although chromium (III) has use in so many industries like leather tanning, paints, glass manufacture and etc³. But the most significant point about chromium (III) is, it can be oxidized to Chromium (VI) that cause serious health risks^{4,5}. Also admissible amount of chromium (III) in wastewater is 5mg/l⁶. So the elimination of chromium (III) from wastewater actuate tremendous attempt. There are prevalent methods for chromium (III) removal from the industrial wastewater consist of coagulation⁷ and adsorption⁸, but among these physicochemical⁹ wastewater treatment; adsorption is a promising way for water reuse requirements. There are divers materials used as adsorbents but activated carbon is the most effective adsorbent for this application¹⁰. The amount of Chromium is very rarely in environmental water samples, so very sensitive techniques are used for the determination of chromium in water samples such as flame atomic absorption spectrometry (FAAS)¹¹, inductively coupled plasma-atomic emission spectrometry (ICP-AES)¹², graphite furnace atomic absorption spectrometry (GFAAS)¹³ and inductively coupled plasma-mass spectrometry (ICP-MS)¹⁴. The purpose of this research is to extend advantages over other wastewater purification processes and characterizing major factors.

MATERIALS AND METHODS

Multi-wall carbon nanotube (MWCNT, Outer diameter: 8-15 nm, Length: 50 µm) were purchased from Neutrino, the initial solution and after adsorption were analyzed by Perkin Elmer Analyst 200, and pH meter (ABTGP353). A stock solution was prepared by dissolving 0.256 g CrCl₃.6H₂O in 50 cc distilled water. The pH values of the solution were adjusted to the desired values with either 0.1 mol/L HCl or 0.1 mol/L NaOH solutions. All chemicals were of analytical grade (AR) provided from Merck.

Preparation of MnO₂/MWCNT nanocomposite

The preparation process for the $MnO_2/MWCNT$ nanocomposite was a co-precipitation method that before described by Zheng *et al*¹⁵.

We synthesis MnO₂/MWCNT nanocomposite. First of all we modify pure MWCNT by dispersing MWCNT in HNO₃ 65 wt% for 24 h under stirring then rinsed with deionized water and dried in the air

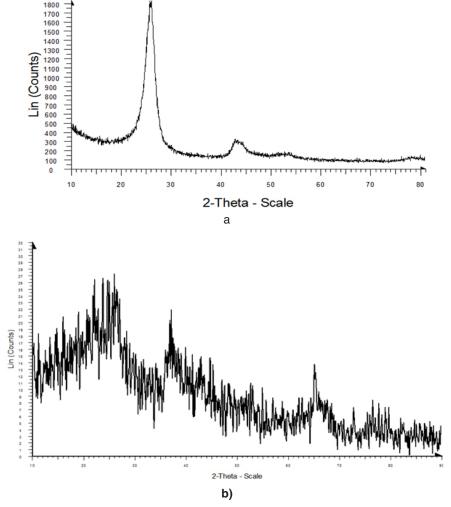


Fig. 1: XRD patterns of (a) activated MWCNT, (b) MnO,/MWCNT nanocomposites

at 100° C¹⁶. Afterwards, about 0.1 g of the treated MWCNT was dispersed into 160 ml of 0.1m KMnO₄ solution under vigorous stirring at 40 °C for 2 h and 20 ml MnSO₄ (0.5 M) solution was added dropwise on the above suspension with intensive stirring and then the reaction mixture was kept at 40 C° for 24 h. Then the suspension was filtered washed several times with deionized water and alcohol, and the precipitation were collected and dried in an oven under 100 °C about 12 h.

Characterization of the treated MWCNT and MnO,/MWCNT nanocomposite

In order to determine crystallization and

а

surface morphology, we used XRD diffraction and SEM techniques.

It can be describe the XRD patterns of the treated MWCNT and the synthesized nanocomposite show the obvious peaks that refer to the formation of nano MnO_2 onto MWCNT. The treated MWCNT shows a sharp peak at around 26° and a broad weak peaks at around 43° and 53° (Fig. 1a), which can be well assigned to the (0 0 2), (1 0 0) and (0 0 4) planes of graphite carbon¹⁷. Fig. 1b showed the two typical broadening patterns of the $MnO_2/MWCNT$ samples of 2° at around 65.5 that can be ascribed the crystal planes of (0 2 0) in β -MnO₂^{18,19}. And it is obvious after




Fig. 2: SEM photographs of (a) activated MWCNT and (b) MnO2/MWCNT nanocomposite

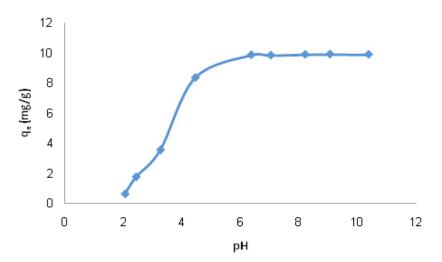


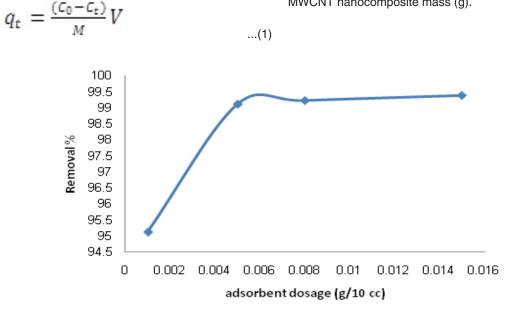
Fig. 3: Effect of pH on Cr (III) adsorption onto MnO2/MWCNT nanocomposite (adsorbent: 0.01 g/10 cc, initial Cr(III) conc.: 10 mg/L, temp.: 25°C, contact time: 40 min)

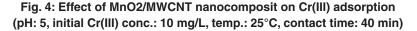
deposition of MnO_2 , all surface of treated MWCNT completely covered by the nanoflakes of MnO_2 (Fig. 2) The deposited MnO_2 onto treated MWCNT exhibits a core-shell structure composed of many nanoflakes with a highly porous structure^{15,20}

The adsorbed amount of chromium (III) onto the $MnO_2/MWCNT$ nanocomposite were calculated by the following equations^{21,22}:

$$q_e = \frac{(C_0 - C_e)}{M} V \qquad \dots (2)$$

Where C_0 is the initial concentration (mg/L), C_t is the amount of concentration (mg/L) at any time t and C_e the amount of concentration (mg/L) in equilibrium, V is solution volume (L); and M is MnO₂/MWCNT nanocomposite mass (g).





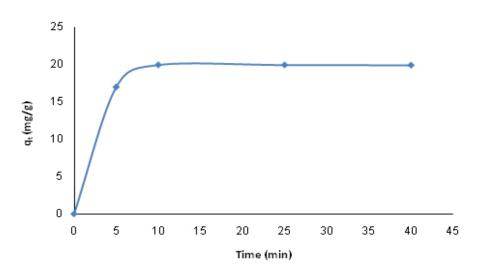


Fig. 5: Effect of contact time on Cr(III) adsorption onto MnO2/MWCNT nanocomposite (adsorbent dose: 0.005 g/10 cc, pH: 5, initial Cr(III) conc.: 10 mg/L, temp.: 25°C).

RESULTS AND DISCUSSIONS

pH optimization

In this research, the pH of solution influences the distribution of active sites on the surface of $MnO_2/MWCNT$, to find out the effects of solution pH on adsorption capacity; Cr(III) adsorption was examined by adding different amounts of 0.1 M HCl or 0.1 M NaOH to obtain different pHs. In Fig. 3, it can be described that the amount of Cr(III) adsorbed on $MnO_2/MWCNT$ increased by increasing pH at 5, so we carry out the rest of experiment in this condition.

Dose of adsorbent

In the next step, we identify the best adsorbent dosage, as we declare the less amount of adsorbent is also much profitable. Then we were measuring this parameter in 5 different dosage. We choose the adsorbent doses in 0.001g, 0.005 g, 0.008 g, 0.01 g, 0.015 g and we realize in a very low amount of adsorbent can reach to high level of removal too. Therefore we continue the rest of the reaction by using about 0.005 g of adsorbent. These results indicate that $MnO_2/MWCNT$ nanocomposite is promising candidate as highly effective adsorbent (Fig. 4).

Contact time

To demonstrate the optimum contact time 0.005 g of MnO₂/MWCNT nanocomposite was

added to 10 ml of Cr(III) solution with concentration of 10 mg/L at 25° C. the pH of solution was 5 and we carried out this parameter in four different period time, samples were taken in 10 min, 25 min, 40 min (Fig. 5). So we find out even at the initial period contact time, the removal of Cr(III) was very fast, but by increasing contact time we reach to the much more removal of Cr(III).

Effect of temperature

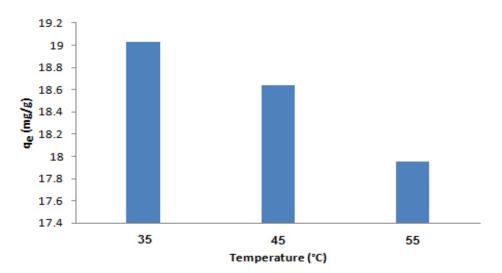
To identify the effect of temperature, 0.005 g of $MnO_2/MWCNT$ nanocomposite was added to 10 ml of Cr(III) solution with concentration of 10 mg/L at PH 5 and the experiments were carried out at temperatures of 35, 45, 55 °C. according to our investigations, the adsorbent amount of Cr(III) on $MnO_2/MWCNT$ nanocomposite decreases with the increasing temperature. Fig. 6 shows the effect of temperature on removal of Cr(III).

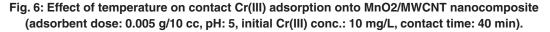
Influence of initial ion concentration on Cr(III) adsorption

The initial ion concentration provide significant driving force in adsorption process, it can noted that the adsorption percent of Cr(III) decrease by increasing chromium concentration (Fig. 7, Fig. 8). We carried out our experiment in 10 to 50 mg/L.

Adsorption isotherm study

In order to investigate the mechanism of Cr(III) adsorption on adsorbent and for declaring the





chemical equilibrium between Cr(III) and adsorbent, Langmuir and Fruendlich and also Temkin isotherms were studied to describe equilibrium. Adsorption isotherm studies were carried out with various initial Cr(III) concentrations ranging from 10 to 50 mg/L.

The linearized form of Langmuir adsorption isotherm equation is as follow:

 $\frac{1}{q_{e}} = \left(\frac{1}{K_{L}q_{m}}\right)\frac{1}{C_{e}}$

or
$$\frac{C_e}{q_e} = \frac{1}{q_m K_L} + \frac{C_e}{q_m}$$
 ...(3)

The linearized form of Freundlich adsorption isotherm equation:

$$Lnq_e = \left(\frac{1}{n}\right) LnC_e + LnK_F$$
 ...(4)

The linearized form of Temkin adsorption isotherm equation:

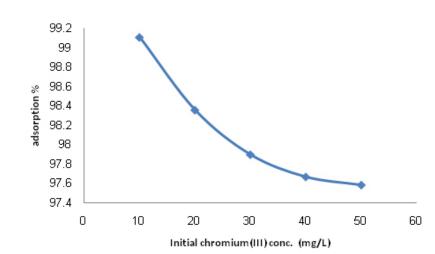


Fig. 7: Effect of Cr(III) initial conc. On its adsorption onto MnO2/MWCNT nanocomposite (adsorbent dose: 0.005 g/10 cc, pH: 5, temp.: 25 °C, contact time: 40 min).

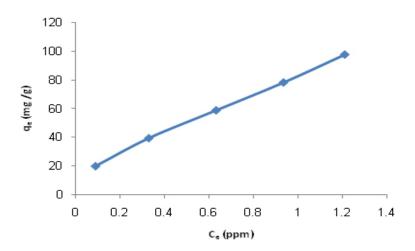


Fig. 8: Effect of Cr(III) initial conc. On its adsorption onto MnO2/MWCNT nanocomposite (adsorbent dose: 0.005 g/10 cc, pH: 5, temp.: 25 °C, contact time: 40 min).

$$q_e = B_l Ln C_e + B_l Ln K_T \qquad \dots (5)$$

Where C_e (mg/L) is the equilibrium concentration of Cr(III), q_e (mg/L) is the amount of Cr(III) adsorbed at equilibrium, q_m (mg/g) is the maximum adsorption at monolayer and K_L (L/mg) is the Langmuir constant including the affinity of binding sites. K_F[(mg/g)(L/mg)^{1/n}] and n are Freundlich constants indicating adsorption capacity and intensity, respectively.

 K_{τ} (L/g) and B_{1} are the Temkin constants (K_{τ} is the equilibrium binding constant and B_{1} is related to the heat of adsorption). The amounts of Langmuir, Freundlich and Temkin parameters were calculated from the slope and intercept of linear plots of $1/q_{e}$ versus $1/C_{e}$, Ln q_{e} versus Ln C_{e} and q_{e} versus Ln C_{e} , respectively^{23,24,25}. Further we display the adsorption isotherms plots (Fig. 9).

It can be concluded from isotherm plots that the reaction process is much more compatible by Freundlich isotherm than others. The isotherm constants also listed in table 1.

In this work, also the thermodynamic parameters were calculated to evaluate the nature of adsorption process^{26,27}. Thermodynamic parameters such as Gibss free energy change (ΔG^0 , KJ/mol), enthalpy change (ΔH^0 , KJ/mol) and entropy change (ΔS^0 , J/mol.k) can be estimated as following:

$$K_{c} = \frac{C_{0} - C_{e}}{C_{e}} \qquad \dots (6)$$

$$\Delta G^{\circ} = -RTLn K_{c} \qquad \dots ^{(7)}$$

$$Ln K_c = -\left(\frac{\Delta H^{\circ}}{RT}\right) + \frac{\Delta S^0}{R}$$
 ...(8)

Where K_c is the equilibrium constant of the adsorption process, C_0 and C_e are the initial and equilibrium concentration of Cr(III). In table 2 we also demonstrate thermodynamic parameters.

We can conclude this reaction is exothermic and spontaneous because Cr(III) adsorption decrease by increasing temperature. The value of "S^o (J/mol K) indicates Cr(III) molecules reach to the arrangement in this adsorption.

CONCLUSION

In this work we investigated the optimization conditions for removal of Cr(III) ions by MnO₂/ MWCNT nanocomposite that we reach to a fairly good results. We investigated the adsorption in a wide range of pH to identify the best range. So we found that the pH = 5 is better. Therefore we did our measurements in this pH. We also investigated the best dosage of adsorbent, contact time, and also various concentrations have been studied. In lower concentration we got better results, and then we estimated thermodynamic parameters. As we found the studied adsorption was exothermic and spontaneously. Also we compare our experimental results with our calculation results. We concluded, the our results are better comparable with Freundlich isotherm.

REFERENCES

- Babu, B. V; Gupta, S.; Removal of Cr(VI) from wastewater using activated tamarind seeds as an adsorbents [J]. *Journal of Environmental Engineering and Science*, **2008**, 7(5): 553-557.
- Mohanty, M,; Patra, H. K,; Attenuation of chromium toxicity by bioremediation technology [J]. *Reviews of Environmental*

Contamination and Toxicology, **2011**, 210: 1-34.

 Lv X, Xu J, jiang G, Tang J, Xu X: Highly active nanoscale Zero-valent iron (nZVI)-Fe ₃ O ₄ nanocomposites for the removal of chromium (VI) from aqueous solutions. J colloid interface Sci 2012, 369:460-469

- Luo C, Tian Z, Yang B, Zhang L, Yan S: Manganese dioxide/iron oxide/acid oxidized multi-walled carbon nanotube magnetic nanocomposite for enhanced hexavalent chromium removal. *Chem Eng J* 2013, 234:256-265.
- Lv X, Xu J, jiang G, Xu X: Removal of chromium (IV) from wastewater by nanoscale zero-valent iron particles supported on multiwalled carbon nanotubes. *Chemosphere* 2011, *85*:1204-1209.
- Wu L, Liao L,Lv G, Qin F, He Y, Wang X: micro-electrolysis of Cr(VI) in the nanoscale zero-valent iron loaded activated carbon. J Hazard mater 2013, 254:277-283
- Jung C, Heo J, Han J, Her N, Lee S-J, Oh J, Ryu J, Yoon Y: Hexavalent Chromium removal by various adsorbents: powdered activated carbon, chitosan and single/multi walled carbon nanotubes. *Sep Purif Technol* 2013, 106:63-71
- Remero-Gonzale, J.; Walton, J. C.; Peralta-Videa J. R.; Rodregoez, E.; Romero, J.; Gardea-Torresdey, J. L.; modeling the adsorption of Cr(III) from aqueous solution of onto Agave lechuguilla biomass: Study of the advective and dispersive transport [J]. *journal of Hazardous materials*, 2009, 161(1): 360-365
- Kumar, PA,; Ray, M,; Chakraborty, S,; Adsorption behavior of trivalent chromium on amine-based polymer aniline formaldehyde condensate [J]. *Chemical Engineering Journal*, 2009(1/3): 340-347.
- Narayanan, V.; Ganesan, M.; use of adsorption using granular activated carbon (GAC) for the enhancement of removal of chromium from synthetic wastewater by electrocoagulation [J]. *Journal of Hazardous Materials*, **2009**, *161*: 575-580.
- Meltaz, H.F; Carasek, E. Chromium speciation and preconcentration using zirconium(IV) and zirconium(IV) phosphate chemically immobilized onto silica gel surface using a flow system and FAAS. *Talanta* 2005, *65*, 337-542.
- Liang, P.; Shi, T. Q.; Lu, H.B.; Jiang, Z.C.; Hu, B. Speciation of Cr(III) and Cr(IV) by nanometer titanium dioxide micro-column and inductively coupled plasma atomic emission

spectrometry. *Spectrochim. Acta Part B* **2003**, *58*, 1709-1714.

- Beni, A.; Karosi, R.; Posta, J. Speciation of hexavalent chromium in waters by liquidliquide extraction and GFAAS determination. *Microchem. J.* 2007, 103-108.
- Zhang, N.; Jibrin, S.S; He, M.; Hu, B. Chromium(III)-imprinted silica gel for speciation analysis of Chromium in environmental water samples with ICP-MS detection. *Talanta* 2008, 75, 536-543
- Zheng, H.; Wang, J.; Y. C. Ma, Jia,; In-situ synthetize multi-walled carbon nanotubes@ MnO₂ nanoflake core-shell structured materials for supercapacitors, *Journal of Power Sources 216* (2012) 508-514.
- Wang, H.J.; Peng, C.; Peng, F.; Yu, H.; Yang, J.; Facile synthesis of MnO₂/CNT nanocomposite and its electrochemical performance for supercapacitors, Materials Science and Engineering B *176* (2011) 1037-1078
- Wang, H.J.; Zhu, L.L.; Peng, S.; Pwng, F.; Yu, H.; Yang, J.; High efficient conversion of cellulose to polyols with Ru/CNTs as Catalyst, Renewable Energy *37* (2012) 192-196
- Xie, X.; Gao, L.; Characterization of a manganese dioxide/carbon nanotube composite fabricated using an in situ coating method, Carbon 45 (2007) 2365-2373.
- Julien, C. M.; Massot, M.; Poinsignon, C.; Lattice vibration of manganes oxides: Part I. Periodic structures, Spectrochimica Acta Part A 60 (2004) 689-700.
- Xia, H.; Wang, Y.; Lin, J.; Lu, L.; Hydrothermal synthesis of MnO₂/CNT nanocomposite with a CNT core/porous MnO₂ sheath hierarchy architecture for supercapacitors, *Nanoscale Research Letters 7* (2012) 1-10.
- El-Sheikh, A. H.; Sweileh, J. A.; Al-Degs, Y. S.; Effect of dimensions of multi-walled carbon nanotubes on its enrichment efficiency of metal ions from environmental waters, Anal. Chim. Acta 604 (2007) 119-126.
- Jun, Hu,; Dadong, Shao,; Changlun, Chen,; Guodong, Sheng,; Xuemei, Ren,; Xiangke, Wang,; Removal of 1-naphthylamine from aqueous solution by multiwall carbon nanotubes/iron oxides/cyclodextrin composite, *Journal of Hazardous Materials 185* (2011) 463-471.

- 23. Langmuir, I.; The constitution and fundamental properties of solids and liquids, *Jornal of American Chemical Society 38* (1916) 2221-2295
- 24. Freundlich, H. M. F.; Uber die adsorption in losungen. Zeitschrif Fur. *Physikalische Chemie A, 57* (1906) 385-470
- 25. Temkin, M.; Pyzhev, V.; Kinetics of the Synthesis of Ammonia on Promoted Iron Catalysts. *Acta Physicochemical U.R.S.S* 13

(1940) 851-867

- Sarin, V.; Pant K K.; Removal of Chromium from industrial waste by using eucalyptuse bark *J. Bioresourse Technology 97 (1)* (2006) 15-20
- 27. Sarin, V.; Singh, T.s.; Pant, K.K.; Thermodynamic and breakthrough column studies for selective sorption of chromium from industrial effluents on activated eucalyptus bark [J]. Bioresource Technology, 97(16) (2006) 1986"1993.